

Estate Agents • Residential Sales Investments • Lettings

#### **Totteridge Office:**

74 Totteridge Lane Totteridge London N20 80G

#### Telephone: 020 8445 3132 Fax: 020 8445 4492

Email: totteridge@realestates-wsp.co.uk www.realestates-wsp.co.uk





## Hendon Wood Lane Mill Hill NW7 4HS £1,195,000 Freehold

#### Woodside Park Office:

14/14A Sussex Ring, Woodside Park, London N12 7HX Tel: 020 8445 6387 Fax: 020 8445 4492 Email: info@realestates-wsp.co.uk

Real Estates on behalf of themselves and for the vendors of these properties whose agents they are, give notice that: (1) These particulars or any part of these particulars do not constitute a contract or an offer. (2) All statements made in these particulars relating to these properties are made without responsibility on the part of Real Estates or the Vendor. (3) Any intending purchaser must satisfy himself by inspection or otherwise as to the correctness of these particulars. (4) Real Estates or any person in their employment has no authority to make or give any warranty or representation whatever in relation to these properties.

### Hendon Wood Lane, Mill Hill

An opportunity to acquire this beautifully presented and completely refurbished 4 bedroom semi-detached property offering excellent accommodation arranged over 3 floors, together with a good sized rear garden and superb summer house/gym.

To the front of the house there is a gated driveway with off street parking for numerous cars.

\* GUEST CLOAKROOM \* LOUNGE \* FAMILY ROOM \* OPEN PLAN KITCHEN/ BREAKFAST ROOM \* STUDY/OFFICE \* UTILITY ROOM \* 4 BEDROOMS \* 4 BATHROOMS (2 EN SUITE) \* SUMMER HOUSE/GYM \* APPROX 100' REAR GARDEN \* LARGE GATED DRIVEWAY \* UNDERFLOOR HEATING TO GROUND FLOOR & BATHROOMS \* SEMI-RURAL LOCATION \*

#### ENTRANCE HALL

LOUNGE 25'1 x 11'8 (7.65m x 3.56m)

FAMILY ROOM 16'8 x 10'11 (5.08m x 3.33m)

KITCHEN/BREAKFAST ROOM 19'10 x 19'1 (6.05m x 5.82m)

UTILITY ROOM 8'2 x 4'7 (2.49m x 1.40m)

OFFICE/STUDY 9'11 x 8'1 (3.02m x 2.46m)

GUEST CLOAKROOM

**1ST FLOOR:** 

MASTER BEDROOM SUITE 13'5 x 12'3 (4.09m x 3.73m) With dressing room and en suite shower room.

BEDROOM TWO 17'10 x 8' (5.44m x 2.44m)

BEDROOM THREE 11'4 x 10'1 (3.45m x 3.07m)

FAMILY BATHROOM

SHOWER ROOM

#### **2ND FLOOR:**

**BEDROOM FOUR 17'7 x 14'1 (5.36m x 4.29m)** With en suite bathroom.

#### **EXTERIOR:**

REAR GARDEN approx 100' (approx 30.48m)

GYM 26'9 x 11'1 (8.15m x 3.38m)

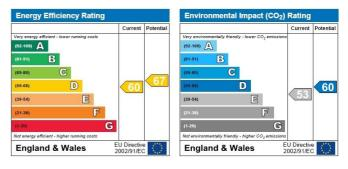
#### STORAGE AREA 11'1 x 7'7 (3.38m x 2.31m)

#### **OFF STREET PARKING**

#### Viewing:

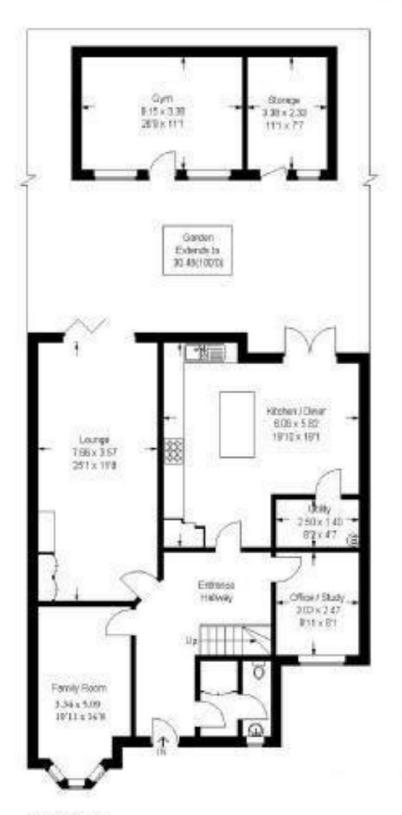
By prior appointment with the vendors agent Real Estates Tel: 0208 445 3132

You may download, store and use the material for your own personal use and research. You may not republish, retransmit, redistribute or otherwise make the material available to any party or make the same available on any website, online service or bulletin board of your own or of any other party or make the same available in hard copy or in any other media without the website owner's express prior written consent. The website owner's copyright must remain on all reproductions of material taken from this website.



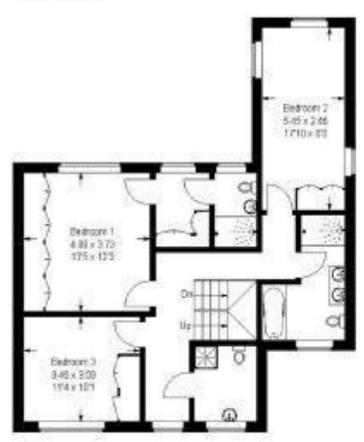
#### Approximate Gross Internal Area 298 sq m ( 2948 sq ft Cutbuilding (Gym/Gorage) = 24 sq m / 268 sq ft Total = 242 sq m / 2605 sq ft





# Bedroom 4 SIES x 4 30 VTT x 14 1 Enves Storage

Second Floor



**Ground Floor** 

**First Floor**