






EARLY VIEWING IS HIGHLY RECOMMENDED OF THIS RARELY AVAILABLE 4 BEDROOM, 2 BATHROOM DETACHED HOME, situated in the HEART OF TOTTERIDGE, convenient for Totteridge & Whetstone Northern Line tube station and multiple shops at Whetstone High Road.

Well presented throughout, this property offers further potential to enhance (STTP) and benefits from a mature rear garden measuring approx 100 ft and own driveway.

For further information or an appointment to view, please contact Please contact Sole Agent Real Estates on 020 8445 3132.



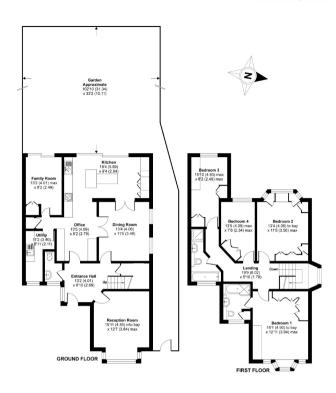






## Southway, London, N20

Approximate Area = 1912 sq ft / 178 sq m
For identification only - Not to scale




















Totteridge office: 74 Totteridge Lane, Totteridge, London N20 8QG

e : totteridge@realestates-wsp.co.uk

t : 020 8445 3132 f : 020 8445 4492

w : www.realestates-wsp.co.uk

